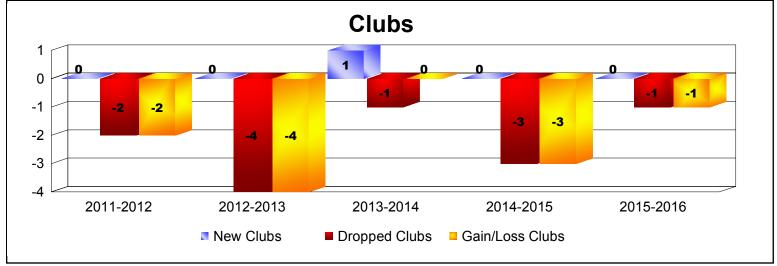
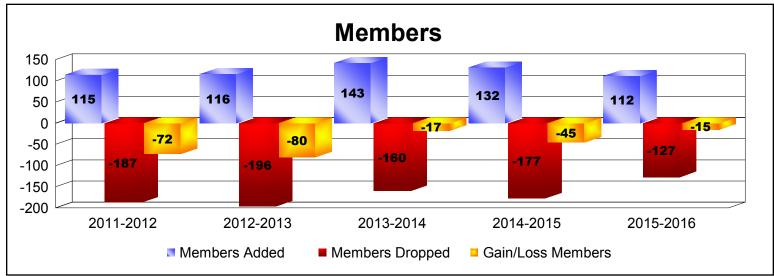
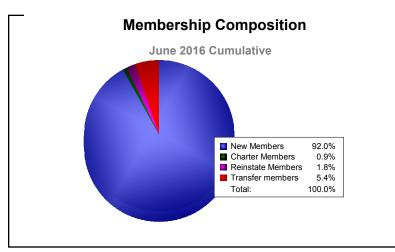
District 3 O

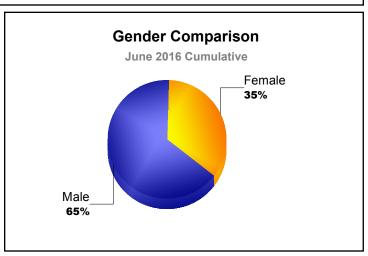
As of June 2016 Cumulative

Year	New Clubs	Dropped Clubs	Gain/ Loss Clubs	New Members	Charter Members	Reinstate Members	Transfer Members	Total Member Added	Total Members Dropped	Gain/ Loss Members
2011-2012	0	-2	-2	107	0	3	5	115	-187	-72
2012-2013	0	-4	-4	88	1	19	8	116	-196	-80
2013-2014	1	-1	0	101	20	13	9	143	-160	-17
2014-2015	0	-3	-3	115	4	5	8	132	-177	-45
2015-2016	0	-1	-1	103	1	2	6	112	-127	-15
Average	0	-2	-2	103	5	8	7	124	-169	-46









MBR0065 Page 1 of 1 9/15/2016 10:45:44AM